
Q3 2024 PERFORMANCE REPORT



OVERVIEW

VISITORS

- International visitors have increased by 26% YTD Q3 compared to the same period for 2023.
- The GCC continues to represent the largest share of international visitors, followed by Europe.



ACCOMODATION

- Average hotel occupancy has remained steady at 66% YTD Q3, reflecting an overall growth of 23% compared to the same period in 2023.
- Room night demand continues to increase, with nights sold currently 26% higher than in 2023.





VISITOR ARRIVALS 2024 VS. 2023







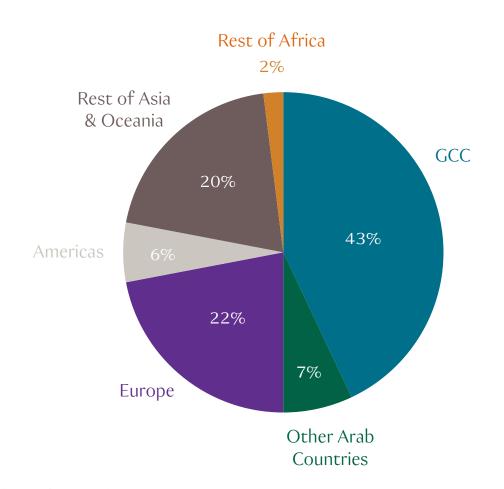


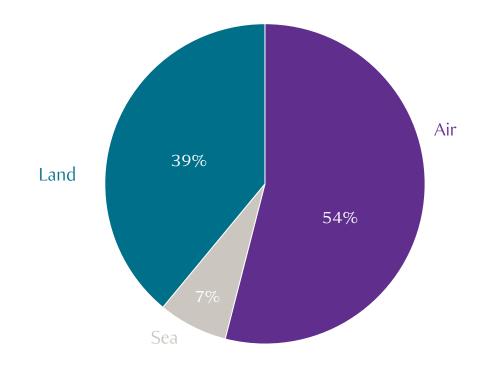


VISITOR ARRIVALS YTD Q3 2024 BY REGION AND PORT OF ENTRY

VISITOR ARRIVALS BY REGION

VISITOR ARRIVALS BY PORT OF ENTRY





Source: Qatar Tourism

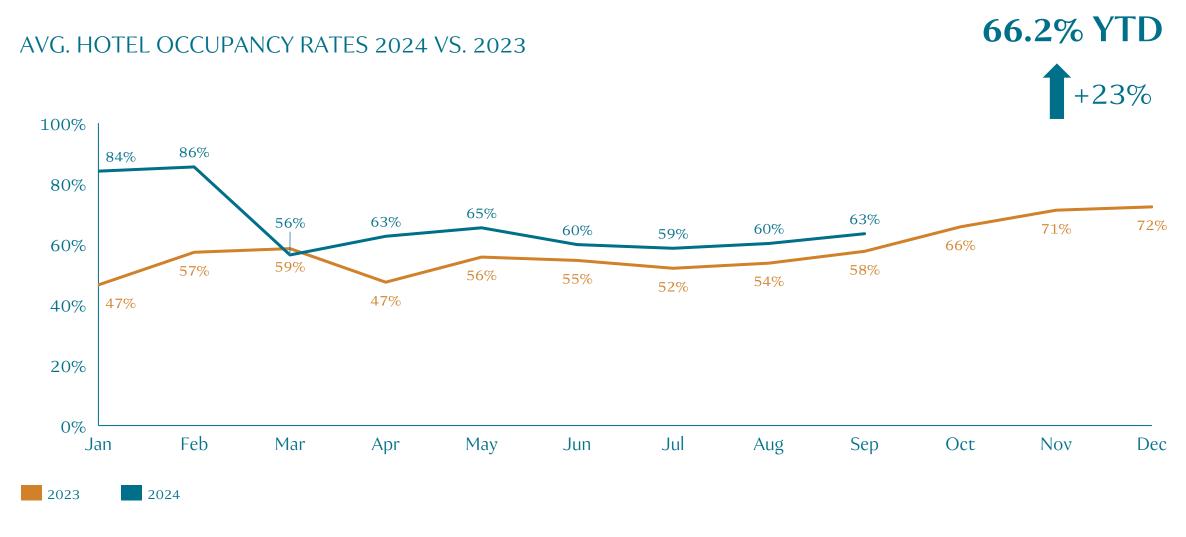
ACCOMODATION SUPPLY AS OF SEPTEMBER 2024 & OCCUPANCY YTD 2024 VS. 2023



^{1.} Includes ~9K deluxe apartments and 1K standard apartments Notes: 1-3 star hotel occupancy based on weighted average Source: Qatar Tourism, STR

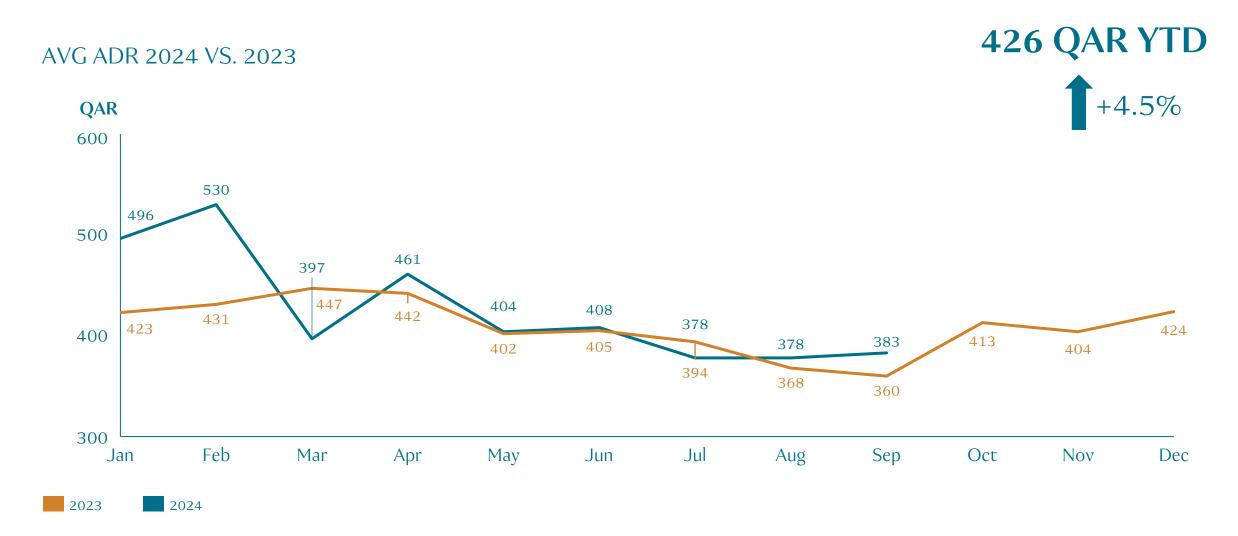


HOTEL OCCUPANCY BY MONTH 2024 VS. 2023



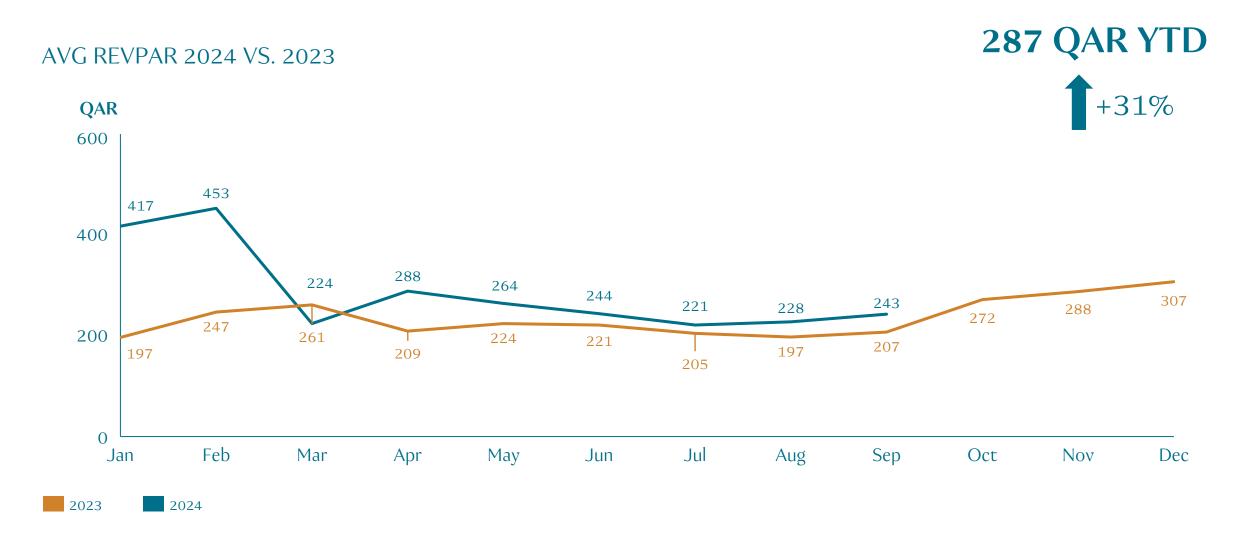


HOTEL ADR BY MONTH 2024 VS. 2023





HOTEL REVPAR BY MONTH 2024 VS. 2023



8



TOTAL ROOM NIGHTS BY MONTH 2024 VS. 2023 AND YTD AVERAGE LENGTH OF STAY (ALOS)

